

# THE EFFECTIVENESS OF ASTAXANTHIN CREAM COMPARED WITH VITAMIN E CREAM TO IMPROVE SKIN CONDITION

Wanvisa Charoenwat<sup>1</sup> Thamthiwat Nararatwanchai<sup>1,\*</sup> PrapeeSretarugsa<sup>2</sup>

<sup>1</sup>School of Anti-Aging and Regenerative Medicine, Mae Fah Luang University, Chiang Rai, Thailand

<sup>2</sup>Departmentof Anatomy, Faculty of Science, Mahidol University, Bangkok, Thailand

\*e-mail: pitipalungwachira@hotmail.com

## **Abstract**

**Objective:** To study the effectiveness of Astaxanthin cream compare with Vitamin E cream to improve skin condition (improve skin moisturization and decrease wrinkle, redness and dark spot)

**Material and Method:** A Prospective, Randomized, Double-blind, Experimental Clinical trial in 25 subjects, age greater than or equal 30 year olds in both male and female subjects. Apply astaxanthin cream in one side around eye and another side apply Vitamin E cream. Then take a photo and measure skin moisturizer by Cutometer MPA 580, measure melanin pigment and skin erythema by Mexameter and measure skin wrinkle by Visioscan®VC98at week 0, 2, 4.

**Results:** Astaxanthin cream can increase skin moisturizer in 2 weeks and still increase skin moisturizer in 4 weeks (p = 0.03 and p = 0.03 respectively). Astaxanthin cream can decrease both Melanin pigments in 2 weeks, 4 weeks (p = 0.04 and p = 0.01 respectively) and decrease skin erythema in 2 weeks, 4 weeks (p = 0.01 and p = 0.01 respectively). The study found that Astaxanthin cream can reduce skin wrinkle but no statistically significant in 2 and 4 weeks (p = 0.86 and p = 0.39 respectively). The subjects reported satisfaction after study with statistically significant (p < 0.001).

**Conclusion:** Astaxanthin cream can increase skin moisturizer, decrease both melanin pigment and decrease skin erythema, however Astaxanthin cream cannot decrease skin wrinkle.

**Keywords:** Astaxanthin, vitamin E, moisturization, wrinkle, dark spot, erythema



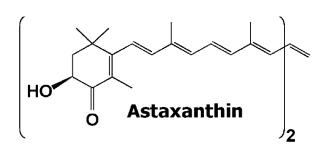
## **Introduction:**

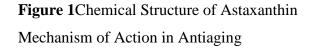
Now in a modern world has changed a lot in terms of health and technology. The longevity, comfortable, anti aging technology such as medicaloralter native medicine has played the important roles. It is recognized that no body wants to old. But in reality, the physical condition deteriorated by age. Moreover, the current work load with more stress, lack of exercise, not enough sleep, eating low quality food, eating bad food, no balancing diets and environment filled with pollution, dust, smoke, sunlight or living in air conditioning room for long time(dry environment), causing decreased skin moisturization and increase wrinkle, createdanxiety(depress mood) that will become chronic problem in the further. Nowadays, there are many creams and many supplements are sale in the market, one of them is Astaxanthincream. Themachanism of action in anti aging processes are protection of cell membrane and mitochondria from antioxidant, no pro-oxidant property, anti-inflammation, prevent NK-cell movement in many organs (such as gastrointestional tract, vascular system, musculoskeletal, eye, kidney and brain), prevent DNA damage and prevent photo-oxidative damage from UV light that are the main cause of decrease skin moisturization and increase skin wrinkle in aging skin. Astaxanthin is carotenoid group which both water-soluble and fat-soluble. They found in many plants, algae, fungi, bacteria containing red, orange, yellow colors. (Cooper, Eldridge & Peters, 1999). Astaxanthin has antioxidant properties, catch with singlet oxygen (Edge, McGarvey& Truscott, 1997; Mortensen, Skibsted, Sampson, Rice-Evans & Everett, 1997) and also prevent light absorption by prevent photo-oxidation and light from ultraviolet.

Astaxanthin is most commonly found inAlgae, Salmon, Lobster, Unicellular algae: *Haematococcus pluviaris* (H.pluvialis). (Odeberg, Lignell, Len Pattersson & Höglund, 2003; Refer, Moeseneder, Briviba, Rechkemmer Bub, 2008; Barbosaa, Moraisa & Choubertb, 1999). Astaxanthin is similar structure as vitamin A, but the unique characteristic is a group of Hydroxyl group and keto-group that located at the end of the ring (Figure 1). These groups have potentanti-oxidant properties compared with vitamins and nutrients, such as the following lists below (Edge, 1997; Mortensen, 1997).

- -Antioxidant level 500 times > Vitamin E 500
- -Antioxidant level 800 times > Coenzyme Q10
- -Antioxidant level 3000 times >Resveratrol
- -Antioxidant level 6000 times >Vitamin C









**Figure2**Mechanism of Astaxanthin in Reduce Skin Wrinkle

Skin Moisturization is mesured by the water content in the stratum corneum. Based on the difference of the capacity inplace to measure. Which is closely related to the amount of water in the stratum corneum by using Cutometer MPA 580.

Factors Effecting to Moisturize of Skin: Individual-related variables

- 1. Different skin regions have different moisturization, expectially for head and palm that have more moisturization. Abdomen and extremities have less moisturization. But no different in both sides. (Blichmann & Serup, 1988; Rogiers, Derde, Verleye&Roseeuw, 1990; Bare1, Clarys, Wessels& de Romsee, 1991)
- 2. Sweat gland activity is effected to skin moisturization. Need to control temperature and humidity in research room. The subjects need to rest at least 10-20 minutes before measurement and open skin region. Choose the hairless area to be measured. Eliminate stress that caused sweat gland more production.
- 3. Characteristic of skin surface such as surfactant, cream, talc. Need to clean skin and avoid use skin surfactant at least 4 weeks
- 4. Sin cleanser has effect to skin moisturization then avoid clean skin at least 2 hours before meansure.(Rogiers et al., 1990)

**Environment-Related Variables** 

1. Room temperature and humidity have effected to skin moisturization in stratum corneum. Need to control room temperature and humidity when measurement. Keep 40 to 60 percent humidity and 20 to 22 degree Celsius. (Barel & Clarys, 1995; Clar, Her & Sturelle, 1975; Tagami, 1989)



2. Season and different time have effected to skin moisturization then need to meansure in same time and same season.(Tagami, 1989; Prall, Theiler, Bowser & Walsh, 1986)

## Instrumental-Related Variables

Probe measurement in perpendicular with skin. Meansurement in the same area need to rest at least 5 seconds or measurement nearby the same area. Because measurement in the same area decreasing skin hydration and impact probe and can causing abnormal test. (Beradesca, 1997)

Now a day, we have many technology to treatment skin wrinkle such as prevention, tropical drug use, oral drug, operative procedure (peeling, resurfacing, laser, filler, surgery). However no gold standard and best effective technology. (Yaar, M. & Gilchrest, 2003)

The Visioscan®VC98: it photographs skin with different light lengths and analysis the skin condition with high effective and high accuracy.

The pilot study Astaxanthin can reduce skin wrinkle (Seki, Sueki, Kono, Suganuma& Yamashita, 2001) by protect skin collagen and causing decrease skin wrinkle and increase skin moisturization. No side effect is found in this study. However this study is research in three subjects and young age group (26-30 years old). In 2002, The effectiveness of astaxanthin supplement and vitamin E(Yamashita, 2002) was reseached in mean 47 years old subjects. After take 2 mg. astaxanthin supplement with 40 mg. vitamin E in 2 weeks, in dry skin group had increase skin moisturization and decrease skin wrinkle.

The study in USA in effectiveness of Astaxanthin supplement (Yamashita, 2005), used 4 mg. astacanthin combine with Canolar oil compared with placebo (Canolar oil). They found that astaxanthin combine with Canolar oil can increase skin moisturization and decrease skin wrinkle.

The effectiveness of astaxanthin with skin condition (Yamashita, 2006a; 2006b) used 2 mg. astaxanthin in the morning and afternoon, totally 4 mg. per day in 3 and 6 weeks compared with placebo. They found that Astaxanthin can increase skin moisturization and decrease skin wrinkle better than placebo.

The recent study of the effectiveness of astaxanthin with human skin (Tominaga, Hongo, Karato& Yamashita, 2012), they separate two groups: first group in women and second group in men. Both groups take 6 mg. astaxanthin and apply tropical astaxanthin(78.9 micromole). They found that Astaxanthin can increase skin moisturization and decrease skin wrinkle in both groups.

No previous study about the effectiveness of astaxanthin compared with standard cream base in skin condition, it is a source of this study.



The objective of this study is to compare the effectiveness of Astaxanthin cream and Vitamin E cream in skin condition.

#### **Material and Method:**

A Prospective, Randomized, Double-blind, Experimental Clinical trial in 25 subjects, age greater than or equal 30 year olds in both male and female subjects. Inclusion criteria are male and Female, age at least 30 years old, accept to continuous use Astaxanthin cream and Vitamin E cream in different side, no change skin care during study, no facial treatment or skin lazer during study and no Botox and Filler used. Exclusion criteria are allergy to Astaxanthin cream or Vitamin E cream, medical condition and pregnancy. Discontinuation criteria are severe side effect or allergy, cannot continuous use Asthaxanthin or Vitamin E cream, pregnancy, other medical condition and the subject is deny.

Photograph skin before study: meansure skin moisturization by Cutometer MPA 580 and meansure skin wrinkle by Visioscan®VC98. Patch test before apply skin creams. Then apply 1 ml. astaxanthin cream in one side and apply 1 ml. Vitamin E cream in another side in the morning and afternoon. Both subjects and Researcher do not know the side of astaxanthin cream or Vitamin E cream. Record data. Then 2 and 4 weeks later, follow up and take a photo as the first time: meansure skin moisturizatio by Cutometer MPA 580 and meansure skin wrinkle by Visioscan®VC98. Record data and analysis. Record skin moisturizatio by Cutometer MPA 580 and skin wrinkle by Visioscan®VC98in record sheet and computer. General data: age sex occupation address and previous medical history that related to skin moisturization and wrinkle, Score from Cutometer MPA 580, Score from Visioscan®VC98, Assesssatisfaction by subjects in 2 and 4 weeks and Side effect from the study.

#### **Results:**

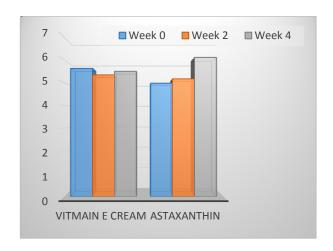
The aim of this research is study the effectiveness of astaxanthin cream compared with Vitamin E cream for decrease wrinkles, increasing skin moisturizing, decrease redness and decrease dark spot in 25 subjects. Randomly, one side use astaxanthin cream and another side use Vitamin E cream. Apply creams in the morning and afternoon for 28 days, then analysis the data and separate results in 3 steps as following: General characteristic, Results and Assesssatisfaction and side effects



## 1. General characteristic

Demorgraphic information: 25 subjects (5 males and 20 females) and the ratio is 1:4. All of them had complete follow up: 15 subjects with ages between 30-39 years old, 5 subjects with ages between 40-49 years old, 3 subjects with ages between 50-59 years old and 2 subject with ages between 60-69 years old. Total 25 subjects with maximal age is 67 years old and minimum age is 30 years old, mean age is 40.45 years old and SD = 10.99. The study shows that 10 subjects had dry skin type, 6 subjects had oily skin type and 9 subjects had combination type.

## 2. Result of wrinkle



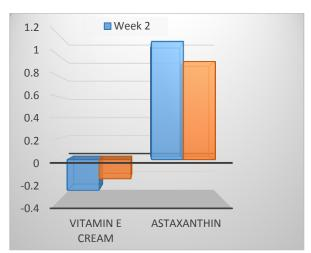


Figure 3Result of Wrinkle

**Figure 4**Y-axis: Change rate (Post/Pre)

From Table 1, Figure 3 and 4 show increasing mean wrinkle in Vitamin E cream group, however no statistically significant when compared with week 2 and 4. (p = 0.82 and p = 0.92, respectively)Mean  $\pm$  SD in week 0 is 5.62  $\pm$  5.26, week 2 is 55.33  $\pm$  3.85 and week 4 is 5.49  $\pm$  4.35.

The mean wrinkle in astaxanthin group is decreasing but no statistically significant in week 2 and 4 (p = 0.86 and p = 0.39 respectively) Mean  $\pm$  SD in week 0 is 4.97  $\pm$  4.24, week 2 is 5.16  $\pm$  3.73 and week 4 is 6.09  $\pm$  4.82.



## 3. Result of skin moisturization

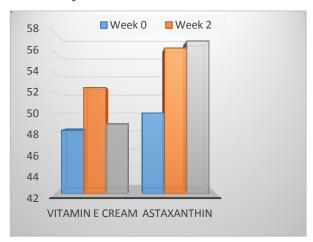




Figure 5 Skin Moisturization

**Figure 6**Y-axis: Change rate (Post/Pre)

From Table 2, Figure 5 and 6 show mean of skin moisturization in Vitamin E cream group has no statistically significant when compared with week 2 and 4 (p = 0.21 and p = 0.89 respectively) Mean  $\pm$  SD in week 0 is  $48.30 \pm 12.30$ , week 2 is  $52.52 \pm 10.63$  and week 4 is  $48.89 \pm 11.35$ .

The mean of skin moisturization in astaxanthin group has increasing and statistically significant when compared with week 2 and 4 (p = 0.03 and p = 0.03 respectively). Mean  $\pm$  SD in week0 is  $50.00 \pm 10.45$ , week 2 is  $56.45 \pm 10.55$  and week4 is  $57.13 \pm 11.73$ .

## 4. Result in dark spot

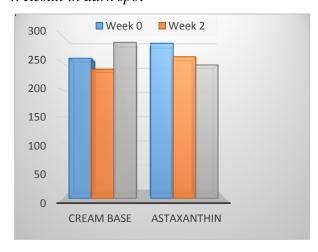
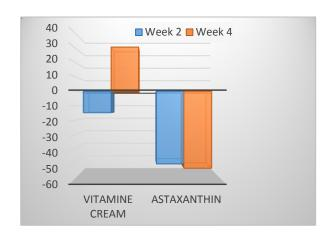


Figure7Result in Dark Spot





**Figure 8** Y-axis: Change rate (Post/Pre)

From Table 3, Figure 7 and 8 show the mean dark spots Vitamin E cream group has no statistically significant when compared with week 2 and 4. (p = 0.39 and p = 0.78 respectively). Mean  $\pm$  SD in week 0 is 250.25  $\pm$  60.00, week 2 is 235.45  $\pm$  61.15 and week 4 is 280.55  $\pm$  58.89.

But the mean dark spots in astaxanthin group has decreasing and statistically significant when compared with week 2 (p = 0.04) and week 4 (p = 0.01). Mean  $\pm$  SD in week0 is280.25  $\pm$  80.00, week2 is 230.45  $\pm$  82.50 and week4 is227.45  $\pm$  63.95.

# 5. Result in erythematous

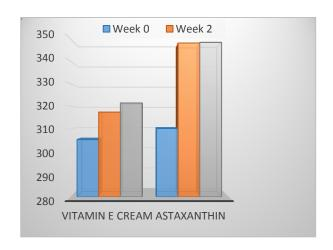


Figure 9 Result in Erythematous

**Figure10**Y-axis: Change rate(Post/Pre)



From Table 4, Figure 9 and 10 show the mean of erythematous skin in Vitamin E cream group has no statistically significant when compared with week 2 and 4 ( p = 0.38 and p = 0.21 respectively).Mean  $\pm$  SD in week 0 is 305.25  $\pm$  35.00, week 2 is 317.42  $\pm$  58.56 and week 4 is 321.45  $\pm$  53.98.

The erythematous skin in astaxanthin group has decreasing and statistically significant when compared with week 2 (p = 0.01) and week 4 has statistically significant (p = 0.01). Mean  $\pm$  SD in week0 is310.15  $\pm$  40.00, week2 is 347.86  $\pm$  60.15 and week4 is348.15  $\pm$  58.15.

# 6. Result of satisfaction

The study show satisfaction in astaxanthin cream is more than Vitamin E cream with statistically significant (p = 0.0007).

Table 1Result of Wrinkle

Treatment				
Wrinkle score	Vitamin E		Astaxanthin	
	cream	p-value	cream	p-value
	$Mean \pm SD$		$Mean \pm SD$	
Week0	$5.62 \pm 5.26$	Reference	$4.97 \pm 4.24$	Reference
Week2	$5.33 \pm 3.85$	0.82	$5.16 \pm 3.73$	0.86
Week4	$5.49 \pm 4.35$	0.92	$6.09 \pm 4.82$	0.39

**Note.** \*Significant at p<0.05, p-value from Student t-test

**Table 2** Skin Moisturization

Treatment					
Corneometer score	Vitamin E cream Mean ± SD	p-value	Astaxanthin cream Mean ± SD	p-value	
Week0	$48.30 \pm 12.30$	Reference	$50.00 \pm 10.45$	Reference	
Week2	$52.52 \pm 10.63$	0.21	$56.45 \pm 10.55$	0.03*	
Week4	$48.89 \pm 11.35$	0.86	$57.13 \pm 11.73$	0.03*	

**Note.** \*Significant at p<0.05, p-value from Student t-test



Table 3 Result in Dark Spot

		Treatment		
Mexameter score	Vitamin E cream Mean ± SD	p-value	Astaxanthincream Mean ± SD	p-value
Week0	250.25 ± 60.00	Reference	$280.25 \pm 80.00$	Reference
Week2	$235.45 \pm 61.15$	0.39	$230.45 \pm 82.50$	0.04*
Week4	$280.55 \pm 58.89$	0.78	$227.45 \pm 63.95$	0.01*

**Note.** \*Significant at p<0.05, p-value from Student t-test

**Table 4** Result in Erythematous

Treatment					
Mexameter score	Vitamin E cream Mean ± SD	p-value	Astaxanthin cream Mean ± SD	p-value	
Week0	305.25 ± 35.00	Reference	$310.15 \pm 40.00$	Reference	
Week2	$317.42 \pm 58.56$	0.38	$347.86 \pm 60.15$	0.01*	
Week4	$321.45 \pm 53.98$	0.21	$348.15 \pm 58.15$	0.01*	

**Note.** \*Significant at p<0.05, p-value from Student t-test

## **Discussion:**

From this research found that mean of wrinkle in astaxanthin group had decreasing but no statistically significant when compared with week 2 and 4 (p = 0.82 and p = 0.92respectively). The results were different from previous study(Yamashita, 2002;Tominaga et al., 2012). The results may be due to environment and temperature because there is long weekend during study. After take with subjects, all of them traveled with their family along the weekend and had cool temperature.

The mean of skin moisturization in astaxanthin group had increasing and statistically significant when compared with week 2 and 4 (p = 0.03 and p = 0.03respectively). Whereas Vitamin E cream group had no statistically significant when compared with week 2 and 4 (p = 0.21 and p = 0.86 respectively). The results were related with the previous study (Seki et al., 2001; Yamashita, 2002; Tominaga et al, 2012).



The mean of dark spot in astaxanthin group had decreasing and statistically significant when compared with week 2 (p = 0.04) and week4 (p = 0.01).

The mean of erythematous skin in astaxanthin group had decreasing and statistically significant when compared with week 2 (p = 0.01) and week 4 (p = 0.01).

The mean of wrinkle, skin moisturization, dark spots and erythematous skin in Vitamin E cream group had no statistically significant when compared with week 2 and 4.

From the results can conclusion as the following:

- 1. Astaxanthin cream can increasing skin moisturization in week 2 and continuous increasing in week 4.
- 2. Astaxanthin cream can decreasing dark spots in week 2 and week 4.
- 3. Astaxanthin cream can decreasing erythematous skin in week 2 and week 4.
- 4. Astaxanthin cream cannot decreasing wrinkle in week 2 and 4.
- 5. Vitamin E cream cannot decreasing wrinkle, skin moisturization, dark spot and erythematous skin.
- 6. Disadvantage of the research: temperature, environment, long weekend and difference in skin cream used in different subjects.

## **Conclusion:**

This research is a Prospective, Randomized, Double-blind, ExperimentalClinical trial for study for study the effectiveness of astaxanthin cream compared with Vitamin E cream to improve skin moisturization and decrease wrinkle in 25 subjects.

There is increasing mean wrinkle in Vitamin E cream group, however no statistically significant when compared with week 2 and 4. (p = 0.82 and p = 0.92, respectively)Mean  $\pm$  SD in week0 is5.62  $\pm$  5.26, week2 is55.33  $\pm$  3.85 and week4 is5.49  $\pm$  4.35. The mean wrinkle in astaxanthin group is decreasing but no statistically significant in week 2 and 4 (p = 0.86 and p = 0.39 respectively) Mean  $\pm$  SD in week 0 is 4.97  $\pm$  4.24, week 2 is5.16  $\pm$  3.73 and week4 is6.09  $\pm$  4.82 The mean of skin moisturization in Vitamin E cream group has no statistically significant when compared with week 2 and 4 (p = 0.21 and p = 0.89 respectively) Mean  $\pm$  SD in week0 is 48.30  $\pm$  12.30, week 2 is 52.52  $\pm$  10.63 and week4 is48.89  $\pm$  11.35. The mean of skin moisturization in astaxanthin group has increasing and statistically significant when compared with week 2 and 4 (p = 0.03 and p = 0.03 respectively). Mean  $\pm$  SD in week0 is 50.00  $\pm$  10.45, week 2 is 56.45  $\pm$  10.55 and week4 is57.13  $\pm$  11.73

The mean dark spots in Vitamin E cream group has no statistically significant when compared with week 2 and 4. (p = 0.39 and p = 0.78 respectively).Mean  $\pm$  SD in week0 is 250.25  $\pm$  60.00,



week 2 is 235.45  $\pm$  61.15 and week4 is 280.55  $\pm$  58.89. But the mean dark spots in astaxanthin group has decreasing and statistically significant when compared with week 2 (p = 0.04) and week 4 (p = 0.01). Mean  $\pm$  SD in week0 is 280.25  $\pm$  80.00, week2 is 230.45  $\pm$  82.50 and week4 is 227.45  $\pm$  63.95.

The mean of erythematous skin in Vitamin E cream group has no statistically significant when compared with week 2 and 4 ( p = 0.38 and p = 0.21 respectively).Mean  $\pm$  SD in week0 is 305.25  $\pm$  35.00, week 2 is 317.42  $\pm$  58.56 and week4 is 321.45  $\pm$  53.98. The erythematous skin in astaxanthin group has decreasing and statistically significant when compared with week 2 (p = 0.01) and week 4 has statistically significant (p = 0.01). Mean  $\pm$  SD in week0 is 310.15  $\pm$  40.00, week2 is 347.86  $\pm$  60.15 and week4 is 348.15  $\pm$  58.15

The satisfaction in astaxanthin cream is more than Vitamin E cream with statistically significant (p = 0.0007).

There are 2 subjects (8 percent) had mild side effect from Vitamin E cream. And 1 subject (1 percent) in astaxanthin group had mild side effect. However no statistically significant (p = 0.5). All subjected has side effect in 1-2 hours after study and mild burning sensation for 2 hours. After use the cream, all of them had no further side effect.

## Recommendation

- 1. Can use research data to improve astaxanthin cream for increase effectiveness. For another option to increase skin moisturization, decrease dark spot and erythematous skin.
- 2. The research maybe used to be a database for further research about skin moisturization, dark spot and erythematous skin.
- 3. The temperature, environment and difference in skin cream used in different subjects are research variables and need to control in the next study.
- 4. For the next study maybe compared between cost-benefit between astaxanthin cream and other cream(s).

#### References

- BarbosaaMJ, Moraisa R, ChoubertbG. Effect of carotenoid source and dietary lipid content on blood astaxanthin concentration in rainbow trout (Oncorhynchusmykiss). Aquaculture1999; 176: 331-341.
- 2. Bare1 AO, ClarysP, Wessels B, de Romsee A. Non-invasive electrical measurements for evaluating the water content of the homy layer: comparison between capacitance and conductance measurements. In RC Scott, R H Guy, J Hadgraft, HEBood (Eds.),



- Prediction of percutaneous penetration: methods, measurements, modelling. London: IBC Technical Services Ltd., 1991.
- 3. Barel AO, Clarys P. Study of thestratumcorneum barrier functionbytransepidermal water loss measurements: Comprehension between two commercial instruments: Evaporimeter and TEWA meter. Skin Pharmacol 1995; 8: 186-195.
- 4. Beradesca E. EEMCO guidance for the assessment of stratum comeurn hydration: Electrical methods. Skin Res Tech1997; 3:126-132.
- 5. BlichmannC, Serup L. Assessment of skin moisture. ActaDermVenereol1988;68:284-290.
- Clar E, Her C,Sturelle C. Skin impedance and moisturization. J SOC CosmChem1975;
  26: 337.
- Cooper DA, Eldridge AL, Peters JC. Dietary carotenoids and certain cancers, heart disease, and age-related macular degeneration: A review of recent research. Nutr Rev1999; 57; 201-214.
- 8. Edge R, McGarvey DJ, Truscott TG. The carotenoids as anti-oxidants--a review. J PhotochemPhotobiol B1997; 41: 189-200.
- Mortensen A, Skibsted LH, Sampson J, Rice-Evans C, Everett SA. Comparative mechanisms and rates of free radical scavenging by carotenoid antioxidants. FEBS Letters1997; 418: 91-97.
- Odeberg JM, Lignell Å, Len PatterssonA, Höglund P. Oral bioavailability of the antioxidant astaxanthin in humans is enhanced by incorporation of lipid based formulations. E. J. Pharma. Sci2003; 19: 299.
- 11. Prall JK, Theiler RF, Bowser PA, Walsh M. The effectiveness of cosmetic products in alleviating a range of skin dryness conditions as determined by clinical and instrumental techniques. J CosmSci1986; 8:159.
- 12. Refer CE, Moeseneder J, Briviba K, Rechkemmer G, Bub A. Bioavailability of astaxanthin stereoisomers from wild (Oncorhynchus spp.) and aquacultured (Salmosalar) salmon in healthy men: a randomised, double-blind study. British Journal of Nutrition2008; 99: 1048-1054.
- 13. Rogiers V, Derde MP, VerleyeG,Roseeuw D. Standardized conditions needed for skin surface hydration measurements. Cosm Toil1990;105: 73-82.
- 14. Seki T, Sueki H, Kono H, Suganuma K, Yamashita E. Effects of astaxanthin from *Haematococcuspluvialis*on human skin-patch test; skin repeated application test; effect on wrinkle reduction. Fragrance J. 2001; 12: 98-103.



- 15. Tagami H. Impedance measurements for evaluation of the hydration state of the skin surface. In JL Lev6que (Ed.), Cutaneous investigation in health and disease. New York: MarcelDekker, 1989.
- 16. Tominaga K, Hongo N, Karato M, Yamashita E. Cosmetic benefits of astaxanthin on humans subjects. BiochimicaPolinica2012; 59; 43-47.
- 17. Yaar M, Gilchrest BA. Topical retinoids. In S Kang, JJ Voorhees (Eds), Fitzpatrick's dermatollogy in general medicine. 7<sup>th</sup> ed., pp. 2106-2113. New York: Mcgraw-Hill, 2003.
- 18. Yamashita E. Cosmetic benefit of a dietary supplement containing astaxanthin&tocotrienol on human skin. Food Style2002; 21: 112-117.
- 19. Yamashita E. The effects of astaxanthin on skin condition a UAS single-blind, randomized controlled study. Food Style2005; 21: 112-117.
- 20. Yamashita E. Biological activities of astaxanthin and its cosmeceutical application. Fragr J. 2006a; 34: 21-27.
- 21. Yamashita E. The effects of a dietary supplement containing astaxanthin on skin condition. Carotenoid Science 2006b; 10: 91-95.